


Aspyre – Chelmsford Plot 167, 1 bedroom apartment, Navigation Court Taylor Wimpey






Aspyre

Located by the waterside in Chelmsford,
Aspyre offers the best of modern living, where
residents can escape the buzzing city and
retreat into nature. Aspyre is a commuter's
dream, being a short distance away from
excellent road and rail links, as well as direct
services to London Liverpool Street. Close by
are a variety of leisure, nightlife and shopping
opportunities, where independent shops and
well-known restaurants sit side by side.



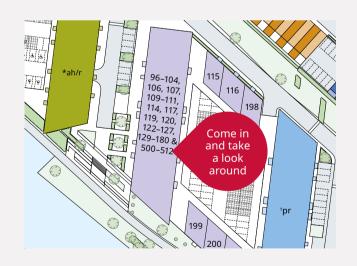




Plot 167

A FIFTH FLOOR 1 BEDROOM APARTMENT

This apartment benefits from its own private balconies with views of the River Chelmer. Inside features an open-plan layout and includes a fully integrated Nobilia kitchen.





- Ready for immediate occupation
- Located on the banks of the River Chelmer with great links to London
- 15-minute walk to Chelmsford Rail Station*
- A short walk to bars, restaurants and shops in the city centre
- 5-minute walk to Tesco supermarket*
- Fully integrated kitchen
- 2-year Taylor Wimpey warranty
- 10-year NHBC warranty

APARTMENT DIMENSIONS

Kitchen/Living/Dining Area

5.53m × 4.16m 18'1" × 13'7"

Bedroom

4.11m × 3.60m 13'15" × 11'8"

Total Area 51 sq m

548 sq ft