



TO THE **FACTORY**

The Factory offers a range of 1, 2 and 3 bedroom apartments in a location that is East London at its most creative and vibrant.

Today this quarter of the capital is proud of its unique history and character whilst also enjoying everything new Stratford has to offer including excellent transport links. It makes The Factory the perfect choice for first-time buyers, professionals and young families looking for a well-served, well-placed city lifestyle.

AN EXCEPTIONAL PLACE FOR ALL

HACKNEY WALLS

From Lesney's iconic Matchbox toy cars to Clarnico who made the nation's favourite sweets in its largest sweet factory, Hackney Wick has an enduring place in East London's – and the nation's – heritage.

Today its old warehouses and wharfs are a magnet for the creative and innovative from artists to app developers, with Hackney home to more studios and artists per square foot than anywhere in the UK.

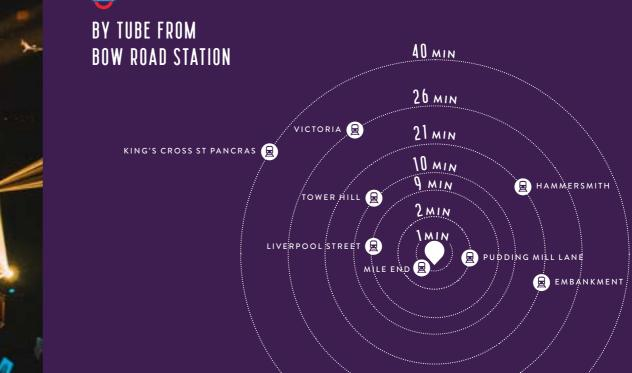
A place where industrial past meets 21st century East London, and where nature is closer than you think.

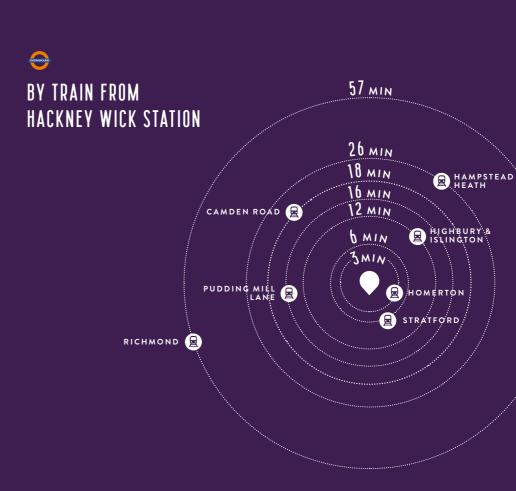
There's a buzz and creativity in the dining scene too. The Wick is at the heart of places for morning coffee or for making a night of it, from microbreweries and restaurants with exposed brickwork, to old barges, bars with canal-side terraces, and live band nights. Whether it is Italian with a new hip twist, craft ale or cocktail you'll discover the perfect spot. You'll often find the work of local artists on the walls, and right next door to The Factory is the Stour Café, Studios, and Galleries complex. Throughout the year too there are many local festivals, open studio nights, and free film, music and neighbourhood events.

Nearby Westfield Stratford City offers first-class shopping and nightlife that includes All Star Lanes and Vue. A pedestrian bridge links home to the Queen Elizabeth Park with its world-class Olympic legacy sports facilities like the London Aquatics Centre and Copper Box Arena. Queen Elizabeth Olympic Park's awardwinning parklands, grasslands and waterscape is a London park like no other, with the River Lea running through part of London's Blue Ribbon network to walk, run or cycle by the waterside. Or head to iconic Victoria Park with its lakes and cafés, boating pond and playgrounds which is also conveniently close to home.

Welcome to The Wick.









City living at its best means great connections. The Factory is just 8 minutes on foot to Zone 2 Hackney Wick Overground, and Pudding Mill Lane DLR is 16 minutes for fast-tracks to the City, Canary Wharf and London City airport, with Bow Church DLR and Underground interchange a 23-minute walk.

Plus, with one of London's 750
Santander Cycle docking stations on the doorstep you can choose to hop on a bike to get from A to B.

ON FOOT FROM THE FACTORY











Walking, train and tube times have been taken from google.co.uk/maps, nationalrail.co.uk and tfl.gov.ul and are approximate only.

LAYOUT



The Factory is designed for smart contemporary city living with its light-filled interiors, thoughtfully designed living space and stylish kitchens and bathrooms.

Naturally too there is the energy-efficiency that comes with a new-build home. With a choice of layouts and sizes, whether you are buying your first home, making a second step, looking to share, or to start family life, you will find a home that works for you.



^{*} = 83% of homes are affordable $\,$ † = 28% of homes are affordable



1 BEDROOM APARTMENT

Kitchen/Living/Dining Area

6.60m x 4.52m 21'8" x 14'10"

Bedroom

4.53m x 3.21m 14'10" x 10'6"

Balcony

5.4 sq m

Gross total internal area

51.6 sq m 555 sq ft

Plot 62

1 BEDROOM APARTMENT

Kitchen/Living/Dining Area

6.60m x 4.42m 21'8" x 14'6"

Bedroom

4.53m x 3.24m 14'10" x 10'8"

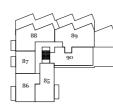
Balcony

5.4 sq m

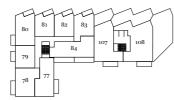
Gross total internal area

51.2 sq m 551 sq ft

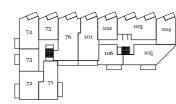




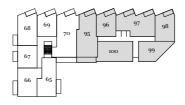
Fifth floor



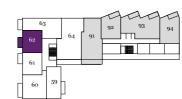
Fourth floor



Third floor



Second floor



First Floor



The floorplans depict a typical layout of this house type. For exact plot specification, details of external and internal and internal content of the cont

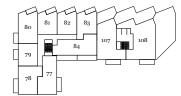
floorplans are not shown to scale. The kitchen layout and furniture positions are for indicative purposes only. White

wardrobe with mirrored doors included to bedroom 1 only. Greyed out plots in the plot locator are affordable housing.

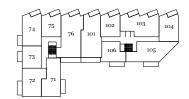
 $finishes, dimensions \ and \ floorplan \ differences \ consult \ your \ sales \ executive. \ All \ dimensions \ are + or - 50mm \ and \ for \$



Fifth floor



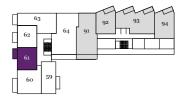
Fourth floor



Third floor



Second floor



First Floor





1 BEDROOM APARTMENT

Kitchen/Living/Dining Area

8.20m x 3.72m 26'11" x 12'3"

Bedroom

5.95m x 3.08m 19'6" x 10'1"

Balcony

6.0 sq m

Gross total internal area

52.2 sq m 562 sq ft

The floorplans depict a typical layout of this house type. For exact plot specification, details of external and internal layout of the specification of t

 $finishes, dimensions \ and \ floorplan \ differences \ consult \ your \ sales \ executive. \ All \ dimensions \ are + or - 50mm \ and \ dimensions \ are + or - 50mm \ a$

floorplans are not shown to scale. The kitchen layout and furniture positions are for indicative purposes only. White

wardrobe with mirrored doors included to bedroom 1 only. Greyed out plots in the plot locator are affordable housing.

1 BEDROOM APARTMENT

Kitchen/Living/Dining Area

6.60m x 4.24m 21'8" 13'11"

Plots 67,

73, 79 & 87

Bedroom

4.33m x 3.49m 14'3" x 11'6"

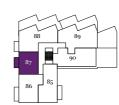
Balcony

5.4 sq m

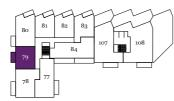
Gross total internal area

51.6 sq m 555 sq ft

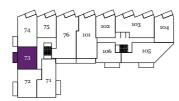




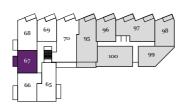
Fifth floor



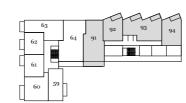
Fourth floor



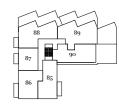
Third floor



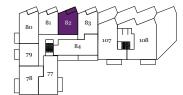
Second floor



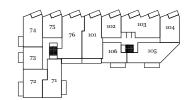
First Floor



Fifth floor



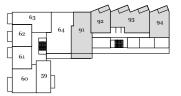
Fourth floor



Third floor



Second floor





The floorplans depict a typical layout of this house type. For exact plot specification, details of external and internal layout of the floorplans depict and the floorpla

1 BEDROOM APARTMENT

Kitchen/Living/Dining Area 5.36m x 4.84m 17'7" x 15'11"

Bedroom

4.42m x 3.57m 14'6" x 11'9"

Terrace

7.1 sq m

Gross total internal area 53.3 sq m 574 sq ft

Plots 69, 75 & 81

1 BEDROOM APARTMENT

Kitchen/Living/Dining Area

8.21m x 3.57m 27'0" x 11'9"

Bedroom

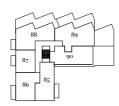
6.17m x 3.26m 20'3" x 10'8"

Balcony

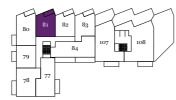
6.0 sq m

Gross total internal area

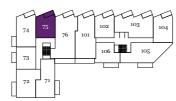
52.6 sq m 566 sq ft



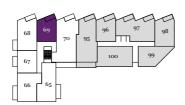
Fifth floor



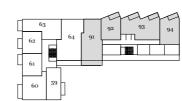
Fourth floor



Third floor

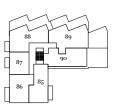


Second floor

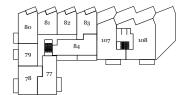


First Floor

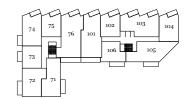
The floorplans depict a typical layout of this house type. For exact plot specification, details of external and internal and internal content of the cont $finishes, dimensions \ and \ floorplan \ differences \ consult \ your \ sales \ executive. \ All \ dimensions \ are + or - 50mm \ and \ dimensions \ are + or - 50mm \ a$ floorplans are not shown to scale. The kitchen layout and furniture positions are for indicative purposes only. White wardrobe with mirrored doors included to bedroom 1 only. Greyed out plots in the plot locator are affordable housing.



Fifth floor



Fourth floor



Third floor



Second floor





The floorplans depict a typical layout of this house type. For exact plot specification, details of external and internal and internal content of the cont

floorplans are not shown to scale. The kitchen layout and furniture positions are for indicative purposes only. White

wardrobe with mirrored doors included to bedroom 1 only. Greyed out plots in the plot locator are affordable housing.

 $finishes, dimensions \ and \ floorplan \ differences \ consult \ your \ sales \ executive. \ All \ dimensions \ are + or - 50mm \ and \ for \$



2 BEDROOM APARTMENT

Kitchen/Living/Dining Area 5.48m x 4.96m 18'0" x 16'4"

Bedroom 1

4.47m x 2.75m 14'8" x 9'0"

Bedroom 2

3.48m x 3.37m 11'5" x 11'1"

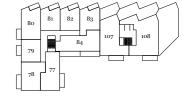
Balcony

7.5 sq m

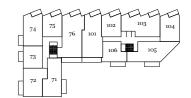
Gross total internal area 72.2 sq m 777 sq ft



Fifth floor



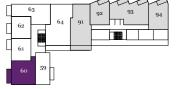
Fourth floor



Third floor



Second floor



Plot 83

1 BEDROOM APARTMENT

Kitchen/Living/Dining Area

8.01m x 3.41m 26'4" x 11'2"

Bedroom

4.65m x 3.28m 15'3" x 10'9"

Balcony

6.0 sq m

Gross total internal area

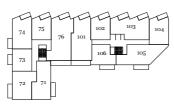
593 sq ft 55.1 sq m



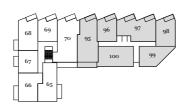
Fifth floor



Fourth floor



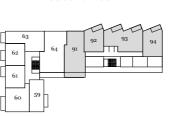
Third floor



Second floor



First Floor



The floorplans depict a typical layout of this house type. For exact plot specification, details of external and internal and internal content of the cont

floorplans are not shown to scale. The kitchen layout and furniture positions are for indicative purposes only. White

wardrobe with mirrored doors included to bedroom 1 only. Greyed out plots in the plot locator are affordable housing.

 $finishes, dimensions \ and \ floorplan \ differences \ consult \ your \ sales \ executive. \ All \ dimensions \ are + or - 50mm \ and \ for \$



The floorplans depict a typical layout of this house type. For exact plot specification, details of external and internal and internal content of the cont $finishes, dimensions \ and \ floorplan \ differences \ consult \ your \ sales \ executive. \ All \ dimensions \ are + or - 50mm \ and \ dimensions \ are + or - 50mm \ a$ floorplans are not shown to scale. The kitchen layout and furniture positions are for indicative purposes only. White wardrobe with mirrored doors included to bedroom 1 only. Greyed out plots in the plot locator are affordable housing.

Plots 66, 72, 78 & 86

2 BEDROOM APARTMENT

Kitchen/Living/Dining Area

6.61m x 4.61m 21'9" x 15'2"

Bedroom 1

5.16m x 2.83m 16'11" x 9'4"

Bedroom 2

5.16m x 2.35m 16'11" x 7'9"

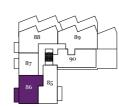
Balcony

7.1 sq m

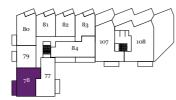
Gross total internal area

72.5 sq m 780 sq ft





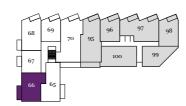
Fifth floor




Fourth floor



Third floor



Second floor



First Floor



The floorplans depict a typical layout of this house type. For exact plot specification, details of external and internal $finishes, dimensions \ and \ floorplan \ differences \ consult \ your \ sales \ executive. \ All \ dimensions \ are + or - 50mm \ and \ dimensions \ are + or - 50mm \ a$ floorplans are not shown to scale. The kitchen layout and furniture positions are for indicative purposes only. White wardrobe with mirrored doors included to bedroom 1 only. Greyed out plots in the plot locator are affordable housing.

Plots 68, 74 & 80

2 BEDROOM APARTMENT

Kitchen/Living/Dining Area

6.60m x 4.79m 21'8" x 15'9"

Bedroom 1

5.17m x 3.35m 17'0" × 11'0"

Bedroom 2

3.28m x 3.21m 10'9" x 10'6"

Balcony 1

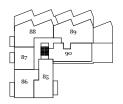
5.4 sq m

Balcony 2

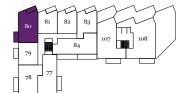
5.6 sq m

Gross total internal area

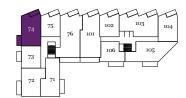
72.5 sq m 780 sq ft



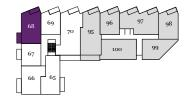
Fifth floor



Fourth floor



Third floor



Second floor



The floorplans depict a typical layout of this house type. For exact plot specification, details of external and internal layout of the floorplans depict and the floorpla

Plots 65, 71, 77 & 85

2 BEDROOM APARTMENT

Kitchen/Living/Dining Area

6.64m x 4.76m 21'10" x 15'8"

Bedroom 1

3.78m x 3.51m 12'5" x 11'6"

Bedroom 2

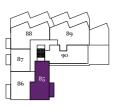
3.63m x 3.51m 11'11" x 11'6"

Balcony

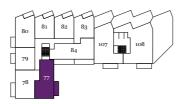
7.5 sq m

Gross total internal area

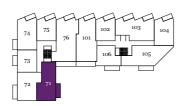
76.6 sq m 825 sq ft



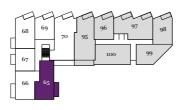
Fifth floor



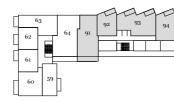
Fourth floor



Third floor



Second floor



First Floor

Plot 63

2 BEDROOM APARTMENT

Kitchen/Living/Dining Area

7.20m x 4.08m 23'8" x 13'5"

Bedroom 1

5.06m x 2.99m 16'8" x 9'10"

Bedroom 2

3.89m x 3.48m 12'9" x 11'5"

Balcony

5.4 sq m

Gross total internal area 833 sq ft

77.4 sq m

Third floor





The floorplans depict a typical layout of this house type. For exact plot specification, details of external and internal finishes, dimensions and floorplan differences consult your sales executive. All dimensions are + or - 50mm and floorplans are not shown to scale. The kitchen layout and furniture positions are for indicative purposes only. White wardrobe with mirrored doors included to bedroom 1 only. Greyed out plots in the plot locator are affordable housing.

Second floor

First Floor



2 BEDROOM APARTMENT

Kitchen/Living/Dining Area

6.12m x 5.35m 20'1" x 17'7"

Bedroom 1

4.46m x 3.88m 14'8" x 12'9"

Bedroom 2

3.72m x 2.92m 12'3" x 9'7"

Terrace 1

11.1 sq m

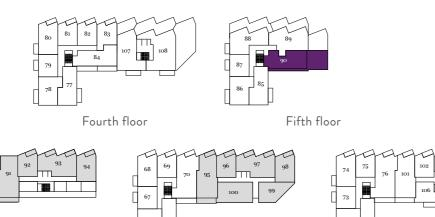
Terrace 2

46.9 sq m

Gross total internal area

86.8 sq m 934 sq ft





First Floor Second floor Third floor

The floorplans depict a typical layout of this house type. For exact plot specification, details of external and internal finishes, dimensions and floorplan differences consult your sales executive. All dimensions are + or - 50mm and floorplans are not shown to scale. The kitchen layout and furniture positions are for indicative purposes only. White wardrobe with mirrored doors included to bedroom 1 only. Greyed out plots in the plot locator are affordable housing.

Plot 88

2 BEDROOM APARTMENT

Kitchen/Living/Dining Area

9.41m x 6.28m 30'11" x 20'7"

Bedroom 1

6.05m x 4.33m 19'10" x 14'3"

Bedroom 2

4.30m x 3.30m 14'3" x 10'9"

Terrace

38.9 sq m

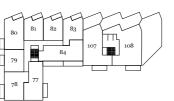
Balcony 5.4 sq m

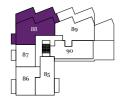
Gross total internal area

93.2 sq m

1,003 sq ft

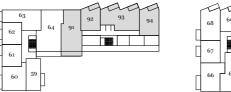


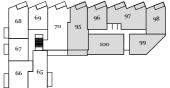


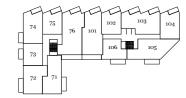


Fourth floor

Fifth floor







First Floor Second floor

Third floor

The floorplans depict a typical layout of this house type. For exact plot specification, details of external and internal finishes, dimensions and floorplan differences consult your sales executive. All dimensions are + or - 50mm and floorplans are not shown to scale. The kitchen layout and furniture positions are for indicative purposes only. White wardrobe with mirrored doors included to bedroom 1 only. Greyed out plots in the plot locator are affordable housing.

2 BEDROOM APARTMENT

Kitchen/Living/Dining Area

8.14m x 6.06m 26'8" x 19'11"

Bedroom 1

5.94m x 4.33m 19'6" x 14'3"

Bedroom 2

6.67m x 3.41m 21'11" x 11'3"

Terrace 1

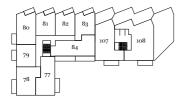
42.3 sq m

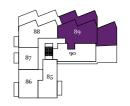
Terrace 2

36.7 sq m

Gross total internal area

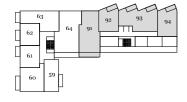


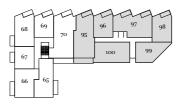


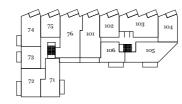


Fourth floor

Fifth floor







First Floor Second floor Third floor

The floorplans depict a typical layout of this house type. For exact plot specification, details of external and internal finishes, dimensions and floorplan differences consult your sales executive. All dimensions are + or - 50mm and floorplans are not shown to scale. The kitchen layout and furniture positions are for indicative purposes only. White wardrobe with mirrored doors included to bedroom 1 only. Greyed out plots in the plot locator are affordable housing.

Plot 84

3 BEDROOM APARTMENT

Kitchen/Living/Dining Area

6.49m x 5.22m 21'4" x 17'2"

Bedroom 1

5.75m x 2.77m 18'11" x 9'1"

Bedroom 2

3.98m x 3.83m 13'1" x 12'7"

Bedroom 3

3.98m x 2.46m 13'1" x 8'1"

Balcony 1

11.9 sq m

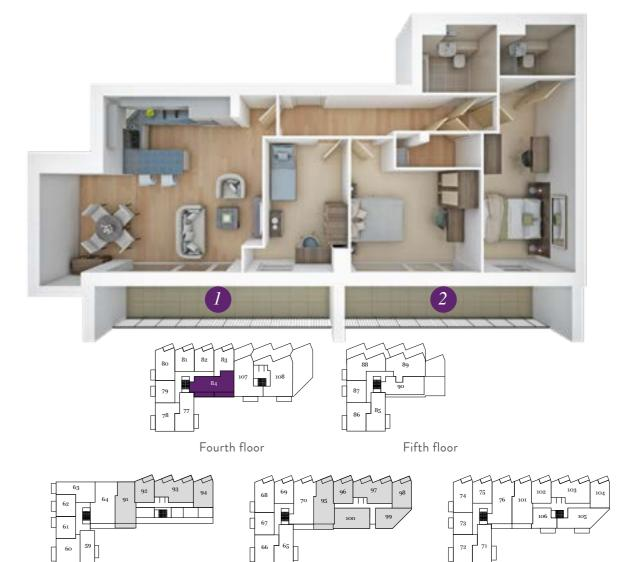
Balcony 2

11.3 sq m

Gross total internal area

88.9 sq m 957 sq ft

Third floor



Second floor

First Floor

3 BEDROOM APARTMENT

Kitchen/Living/Dining Area

8.07m x 3.74m 26'6" x 12'4"

Bedroom 1

4.75m x 3.49m 15'7" x 11'6"

Bedroom 2

5.91m x 3.07m 19'5" x 10'1"

Bedroom 3

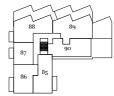
3.59m x 3.47m 11'9" x 11'5"

Balconies 1 & 2

5.6 sq m

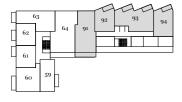


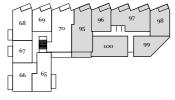


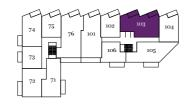


Fourth floor

Fifth floor







Third floor

First Floor Second floor

The floorplans depict a typical layout of this house type. For exact plot specification, details of external and internal finishes, dimensions and floorplan differences consult your sales executive. All dimensions are + or - 50mm and floorplans are not shown to scale. The kitchen layout and furniture positions are for indicative purposes only. White wardrobe with mirrored doors included to bedroom 1 only. Greyed out plots in the plot locator are affordable housing.



$finishes, dimensions \ and \ floorplan \ differences \ consult \ your \ sales \ executive. \ All \ dimensions \ are + or - 50mm \ and \ for \$ floorplans are not shown to scale. The kitchen layout and furniture positions are for indicative purposes only. White wardrobe with mirrored doors included to bedroom 1 only. Greyed out plots in the plot locator are affordable housing.

The floorplans depict a typical layout of this house type. For exact plot specification, details of external and internal

Plot 101

3 BEDROOM APARTMENT

Kitchen/Living/Dining Area

7.10m x 4.79m 23'4" x 15'9"

Bedroom 1

5.37m x 3.25m 17'8" x 10'8"

Bedroom 2

5.90m x 2.75m 19'4" x 9'0"

Bedroom 3

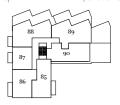
5.05m x 2.47m 16'7" x 8'1"

Balcony 1 11.0 sq m

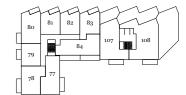
Balcony 2 5.6 sq m

Gross total internal area

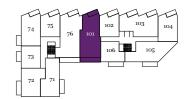
101.8 sq m 1,096 sq ft



Fifth floor



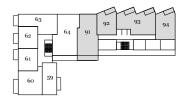
Fourth floor



Third floor



Second floor



3 BEDROOM APARTMENT

Kitchen/Living/Dining Area

5.92m x 5.55m 19'5" x 18'3"

Bedroom 1

5.26m x 3.90m 17'3" x 12'10"

Bedroom 2

4.73m x 3.33m 15'6" x 10'11"

Bedroom 3

4.11m x 2.97m 13'6" x 9'9"

Terrace 20.0 sq m

Balcony

8.0 sq m

Gross total internal area

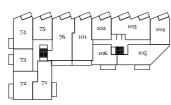
104.3 sq m 1,123 sq ft



Fifth floor




Fourth floor



Third floor



Second floor



First Floor



The floorplans depict a typical layout of this house type. For exact plot specification, details of external and internal and interna $finishes, dimensions \ and \ floorplan \ differences \ consult \ your \ sales \ executive. \ All \ dimensions \ are + or - 50mm \ and \ for \$ floorplans are not shown to scale. The kitchen layout and furniture positions are for indicative purposes only. White wardrobe with mirrored doors included to bedroom 1 only. Greyed out plots in the plot locator are affordable housing.

Plot 64

3 BEDROOM APARTMENT

Kitchen/Living/Dining Area

8.66m x 5.64m 28'5" x 18'6"

Bedroom 1

6.06m x 2.73m 19'11" x 9'0"

Bedroom 2

4.72m x 2.73m 15'6" x 8'11"

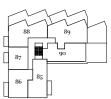
Bedroom 3

4.72m x 2.15m 15'6" x 7'1"


Terrace

10.2 sq m


Gross total internal area 109.9 sq m 1,183 sq ft



Fifth floor



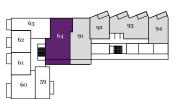
Fourth floor



Third floor



Second floor



The floorplans depict a typical layout of this house type. For exact plot specification, details of external and internal layout of the floorplans depict and the floorpla

Plots 70 & 76

3 BEDROOM APARTMENT

Kitchen/Living/Dining Area

10.9m x 5.04m 36'1" x 16'7"

Bedroom 1

4.31m x 3.45m 14'2" x 11'4"

Bedroom 2

4.57m x 2.69m 15'0" x 8'10"

Bedroom 3

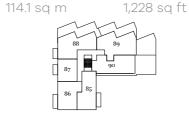
5.73m x 2.65m 18'10" x 8'8"

Balcony 1

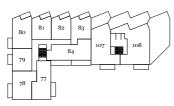
11.9 sq m

Balcony 2 6.0 sq m

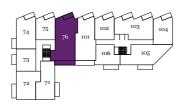
Gross total internal area



Fifth floor



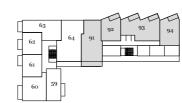
Fourth floor



Third floor



Second floor



First Floor



The floorplans depict a typical layout of this house type. For exact plot specification, details of external and internal $finishes, dimensions \ and \ floorplan \ differences \ consult \ your \ sales \ executive. \ All \ dimensions \ are + or - 50mm \ and \ for \$ floorplans are not shown to scale. The kitchen layout and furniture positions are for indicative purposes only. White wardrobe with mirrored doors included to bedroom 1 only. Greyed out plots in the plot locator are affordable housing.

Plot 108

3 BEDROOM APARTMENT

Kitchen/Living/Dining Area

5.98m x 5.74m 19'8" x 18'10"

Bedroom 1

4.94m x 4.07m 16'3" x 13'5"

Bedroom 2

5.81m x 5.40m 19'1" x 17'9"

Bedroom 3

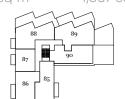
4.37m x 3.33m 14'4" x 10'11"

Terrace

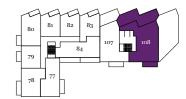
125.4 sq m

Balcony 8.1 sq m

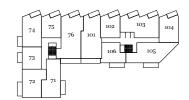
Gross total internal area 127.0 sq m 1,367 sq ft



Fifth floor



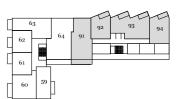
Fourth floor



Third floor



Second floor





Townhouses

Plots 1, 2 & 3

2 BEDROOM TOWNHOUSE

Kitchen/Living/Dining Area

7.05m x 4.09m 23'2" x 13'5"

Bedroom 1

5.02m x 2.56m 16'6" x 8'5"

Bedroom 2

3.97m x 3.33m 13'0" x 10'11"

Terrace

5.3 sq m

Gross total internal area

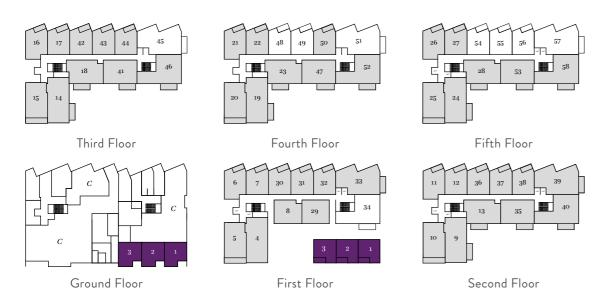
97.0 sq m 936 sq ft





GROUND FLOOR

FIRST FLOOR



The floorplans depict a typical layout of this house type. For exact plot specification, details of external and internal finishes, dimensions and floorplan differences consult your sales executive. All dimensions are + or - 50mm and floorplans are not shown to scale. The kitchen layout and furniture positions are for indicative purposes only. White wardrobe with mirrored doors included to bedroom 1 only. Greyed out plots in the plot locator are affordable housing. C - Commercial Unit.





Bedroom

4.13m x 3.69m 13'7" x 12'1"

Balcony

5.3 sq m

Gross total internal area 50.3 sq m 541 sq ft





138 138 137 136 135 Fifth Floor

141 148 149 141 142 143 Sixth Floor

113 112 111

121 120 119

First Floor

Second Floor

Third Floor

Plot 115

STUDIO APARTMENT

Kitchen/Living/Dining Area 5.77m x 2.37m 18"11" x 7"10"

Bedroom 3.45m x 2.62m 11"4" x 8"8"

Terrace 5.7 sq m

Gross total internal area 39.0 sq m 420 sq ft





141 148 145 144 143 Sixth Floor

117 124 118 118 120 119

COMMERCIAL LOSSOY

First Floor

114 110 110 110

Second Floor

Third Floor

The floorplans depict a typical layout of this house type. For exact plot specification, details of external and internal finishes, dimensions and floorplan differences consult your sales executive. All dimensions are + or - 50mm and floorplans are not shown to scale. The kitchen layout and furniture positions are for indicative purposes only. White wardrobe with mirrored doors included to bedroom 1 only. Greyed out plots in the plot locator are affordable housing. C - Commercial Unit.

The floorplans depict a typical layout of this house type. For exact plot specification, details of external and internal finishes, dimensions and floorplan differences consult your sales executive. All dimensions are + or - 50mm and floorplans are not shown to scale. The kitchen layout and furniture positions are for indicative purposes only. White wardrobe with mirrored doors included to bedroom 1 only. Greyed out plots in the plot locator are affordable housing. C - Commercial Unit.

Plots 114, 122, PROCESSION PROCES 130, 138 & 146

1 BEDROOM APARTMENT



Plots 116, 124, 132, 140 & 148

1 BEDROOM APARTMENT



porplans depict a typical layout of this house type. For exact plot specification, details of external and internal finishes, dimensions and floorplan differences consult your sales executive. All dimensions are + or - 50mm and floorplans are not shown to scale. The kitchen layout and furniture positions are for indicative purposes only. White wardrobe with mirrored doors included to bedroom 1 only. Greyed out plots in the plot locator are affordable housing. C - Commercial Unit.

Plots 111, 119, PROCEST PROCES

127, 135 & 143

2 BEDROOM APARTMENT

Kitchen/Living/Dining Area

7.22m x 3.89m 23'8" x 12'9"

Bedroom 1

3.86m x 3.37m 12'8" x 11'1"

Bedroom 2

3.86m x 3.51m 12'8" x 11'7"

Balcony 8.0 sq m

Gross total internal area

73.3 sq m 789 sq ft

Plots 123, 131, 139 & 147

1 BEDROOM APARTMENT

Kitchen/Living/Dining Area

7.76m x 3.82m 25'6" x 12'6"

Bedroom

5.17m x 3.14m 17'0" x 10'4"

Balcony

5.4 sq m

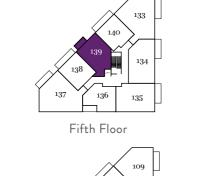
Gross total internal area

59.5 sq m

640 sq ft







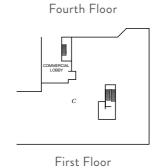


Fourth Floor

First Floor



Third Floor









Second Floor



The floorplans depict a typical layout of this house type. For exact plot specification, details of external and internal finishes, dimensions and floorplan differences consult your sales executive. All dimensions are + or - 50mm and floorplans are not shown to scale. The kitchen layout and furniture positions are for indicative purposes only. White wardrobe with mirrored doors included to bedroom 1 only. Greyed out plots in the plot locator are affordable housing. C - Commercial Unit.

Plots 110, 118, 126, 134 & 142

2 BEDROOM APARTMENT

Kitchen/Living/Dining Area

6.86m x 5.36m 22'6" x 17'7"

Bedroom 1

4.79m x 3.53m 15'9" x 11'7"

Bedroom 2

4.79m x 2.71m 15'9" x 8'11"

Balcony

8.0 sq m

Gross total internal area

77.2 sq m 831 sq ft



Plots 113, 121, 129, 137 & 145

3 BEDROOM APARTMENT

Kitchen/Dining Area

3.86m x 3.66m 12'8" x 12'0"

Living Area

3.76m x 3.73m 12'4" x 12'3"

Bedroom 1

4.26m x 2.92m 14'0" × 9'7"

Bedroom 2

3.79m x 3.15m 12'5" x 10'4"

Bedroom 3

3.79m x 2.51m 12'5" x 8'3"

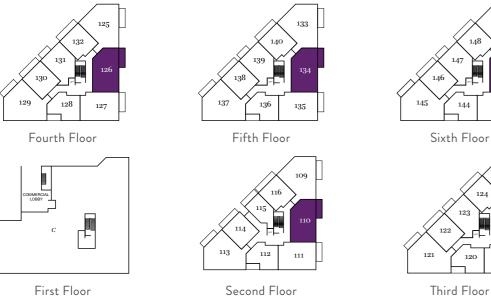
Terrace

8.0 sq m

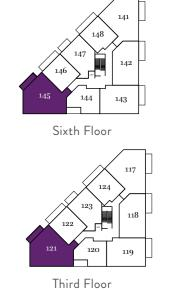
Gross total internal area

92.5 sq m 996 sq ft









orplans depict a typical layout of this house type. For exact plot specification, details of external and internal finishes, dimensions and floorplan differences consult your sales executive. All dimensions are + or - 50mm and floorplans are not shown to scale. The kitchen layout and furniture positions are for indicative purposes only. White wardrobe with mirrored doors included to bedroom 1 only. Greyed out plots in the plot locator are affordable housing, C - Commercial Unit.

The floorplans depict a typical layout of this house type. For exact plot specification, details of external and internal finishes, dimensions and floorplan differences consult your sales executive. All dimensions are + or - 50mm and floorplans are not shown to scale. The kitchen layout and furniture positions are for indicative purposes only. White wardrobe with mirrored doors included to bedroom 1 only. Greyed out plots in the plot locator are affordable housing. C - Commercial Unit.

Plots 109, 117, 125, 133 & 141

3 BEDROOM APARTMENT

Kitchen/Dining Area 4.05m x 3.78m 13'3" x 12'5"

Living Area

4.00m x 3.81m 13'2" x 12'6"

Bedroom 1

4.30m x 2.89m 14'1" x 9'6"

Bedroom 2

3.92m x 3.15m 12'11" x 10'4"

Bedroom 3

3.92m x 2.51m 12'11" x 8'3"

Balcony

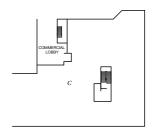
8.0 sq m

Gross total internal area 93.5 sq m / 1,006 sq ft





Fourth Floor



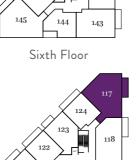
First Floor



Fifth Floor



Second Floor



Third Floor







Plots 49 & 55

1 BEDROOM APARTMENT

Kitchen/Living/Dining Area

7.97m x 3.49m 26'2" x 11'5"

Bedroom

5.09m x 3.32m 16'8" x 10'11"

Balcony

4.7 sq m

Gross total internal area

50.8 sq m 547 sq ft





Plot 56

1 BEDROOM APARTMENT

Kitchen/Living/Dining Area 7.96m x 3.47m 26'2" x 11'5"

Bedroom

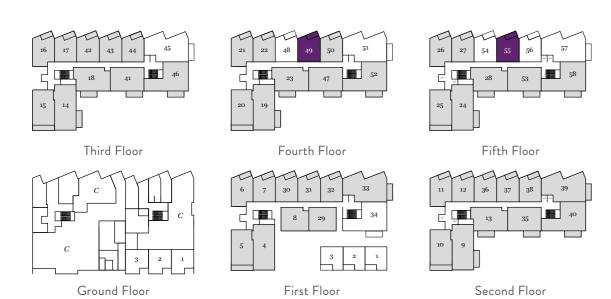
4.98m x 3.32m 16'4" x 10'11"

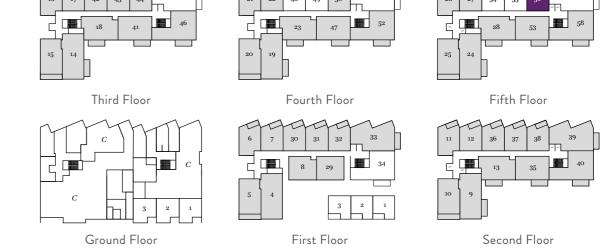
Balcony

4.8 sq m

Gross total internal area

50.8 sq m 547 sq ft





The floorplans depict a typical layout of this house type. For exact plot specification, details of external and internal finishes, dimensions and floorplan differences consult your sales executive. All dimensions are + or – 50mm and floorplans are not shown to scale. The kitchen layout and furniture positions are for indicative purposes only. White wardrobe with mirrored doors included to bedroom 1 only. Greyed out plots in the plot locator are affordable housing. C – Commercial Unit.

Plots 48 & 54

1 BEDROOM APARTMENT

Kitchen/Living/Dining Area

8.20m x 3.69m 26'11" x 12'1"

Bedroom

6.19m x 3.12m 20'4" x 10'3"

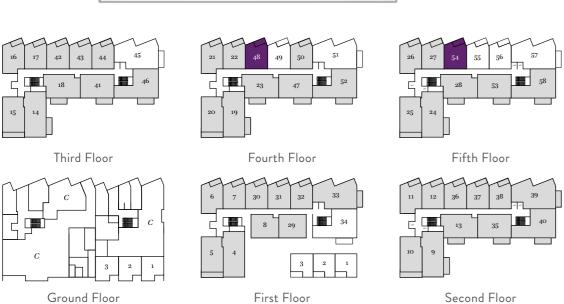
Balcony

4.8 sq m

Gross total internal area

689 sq ft 64.0 sq m





The floorplans depict a typical layout of this house type. For exact plot specification, details of external and internal finishes, dimensions and floorplan differences consult your sales executive. All dimensions are + or - 50mm and floorplans are not shown to scale. The kitchen layout and furniture positions are for indicative purposes only. White wardrobe with mirrored doors included to bedroom 1 only. Greyed out plots in the plot locator are affordable housing. C - Commercial Unit.

Plot 34

2 BEDROOM APARTMENT

Kitchen/Living/Dining Area

7.71m x 4.47m 25'4" x 14'8"

Bedroom 1

4.07m x 3.58m 13'4" x 11'9"

Bedroom 2

4.46m x 3.57m 14'8" x 11'9"

Terrace

9.1 sq m

Gross total internal area

91.4 sq m

984 sa ft



Plots 45, 51 & 57

3 BEDROOM APARTMENT

Kitchen/Living/Dining Area 9.33m x 3.71m 30'7" x 12'2"

Bedroom 1

6.04m x 3.87m 19'10" x 12'9"

Bedroom 2

5.98m x 2.76m 19'8" x 9'1"

Bedroom 3

4.73m x 3.26m 15'6" x 10'9"

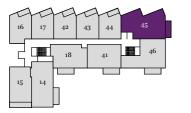
Balcony

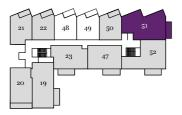
9.0 sq m

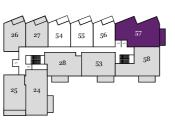
Gross total internal area

105.4 sq m 1,135 sq ft





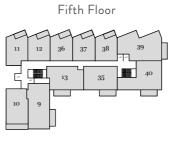






Ground Floor





First Floor

Second Floor

The floorplans depict a typical layout of this house type. For exact plot specification, details of external and internal finishes, dimensions and floorplan differences consult your sales executive. All dimensions are + or - 50mm and floorplans are not shown to scale. The kitchen layout and furniture positions are for indicative purposes only. White wardrobe with mirrored doors included to bedroom 1 only. Greyed out plots in the plot locator are affordable housing. C - Commercial Unit.



SPECIFICATION

OPTIONAL UPGRADES

The information below shows the intended specification for each of the homes available at The Factory. Everything has been professionally designed and thoughtfully chosen to maximise space and light.

KITCHEN

- Nobilia fitted kitchen units, laminate worktop and full-height splashback
- Integrated appliances
- Siemens stainless steel built-under single oven or double oven built in tall housing
- Siemens ceramic hob
- Integrated extractor hood
- Fridge/Freezer with 70/30 divide
- Dishwasher
- Washer/dryer*
- Soft close doors/drawers
- Under wall unit lighting
- LineN handle lighting
- Stainless steel sink with1.5 bowl and Monobloc tap

BATHROOMS - STANDARD

- White sanitaryware throughout with 180 litre bath
- Chrome mixer tap to wash hand basins
- Thermostatic shower, bath screen and full-height tiling to bath for 1 bedroom properties
- Thermostatic shower to shower enclosure in en suite

- Half-height tiling to all walls
- Full-height tiling to shower enclosure in en suite
- Extractor fan
- Shaver socket to en suite or main bathroom (if no en suite)
- Chrome heated towel rail to bathroom and en suite

DOORS AND WINDOWS

- Timber front entrance door with multi-point lock
- Aluminium double glazed windows with security locks
- Video door entry system

ELECTRICAL

- Satin chrome downlighters to bathrooms, en suites and cloakrooms
- Energy-efficient pendant ceiling lights to all other rooms
- USB charge point to kitchen double socket**
- Satin chrome switches throughout
- Multi-socket media plate to living room (to be connected by purchaser)
- TV and telephone point to bedroom 1 (to be connected by purchaser)

- Mains operated smoke detector with battery backup
- Mechanical extract ventilation to selected plots[†]
- Astro balcony downlight

HEATING

 Central district heating system – no gas to individual dwellings

INTERNAL FINISHES

- White painted internal doors with chrome furniture
- Soft white painted walls and smooth white ceilings
- White painted mouldings including skirting boards, architraves and window boards

FLOORING

- Abingdon Essentials carpet to bedrooms available in a variety of colours
- Amtico Spacia to all other areas, available in a variety of styles

WARDROBES

 1300mm white surround, glazed sliding wardrobe to bedroom 1 (location as shown in brochure, position cannot be altered)^{††} Please speak to the sales executive if you would like to take advantage of our Options service, which allows you to customise your new Taylor Wimpey home before you move in, so it's exactly as you want it to be. Prices available on request, 50% payment required when ordering. Choices, upgrades and colour choices are available subject to stage of construction.

KITCHEN

- Siemens single oven and microwave in tall housing (where design permits)
- Granite/Silestone worktop and splashback with under mounted
 1.5 bowl sink and upgrade tap
- Siemens induction hob

BATHROOMS

- Upgrade taps
- Extend wall tiling to full height
- Mirror above basin
- Adjustable height thermostatic chrome shower over bath with glass screen
- Extend tiling to full-height around bath

WARDROBES


 Additional 1300mm wardrobe to further bedrooms in accordance to specified layouts

FLOORING

- Additional carpet ranges to bedrooms
- Additional styles available in the Amtico Signature range to kitchen/living area, hallway, bathroom and en suite only (not available to stairs or bedrooms)

ELECTRICAL

- Wireless alarm systems
- Additional sockets



NB

Flow restrictors included to reduce water consumption.

DIRECTIONS

TO THE FACTORY

FROM A12

- Head south-west on A12
- Take the Old Ford exit towards B142
- Turn left onto Wick Ln
- The development will be on your right and the sales centre will be further along the road on your right

FROM STRATFORD

- Head north-east on Station St towards Great Eastern Rd/A118 and continue on
- Turn left onto Great Eastern Rd/A118 and then turn right onto The Grove/A118
- Use the right lane to turn right onto Broadway/A118 and continue straight to stay on Broadway/A118
- Use the left lane to take the slip road to A12 and keep right to continue towards A12
- At Bow Roundabout, take the 3rd exit onto the A12 slip road
- Take the exit towards Old Ford/B142 and then turn right onto Wick Ln
- The development will be on your right and the sales centre will be further along the road on your right





Taylor Wimpey reserves the right to change specifications, designs, floorplans and siteplans at any time. All lifestyle and location imagery used within this brochure is indicative only. Please ask the sales executive for up-to-date information when reserving your new home. Information is correct at the time of going to print. Please see the development page on our website for further details. Map not to scale. 45210/June 2021.



DEVELOPMENT SALES CENTRE
90 Monier Road 125 Omega Works
Fish Island 4 Roach Road
Hackney Wick Hackney Wick
London London

E3 2LX

Tel: 020 3918 7047

E3 2ND

Taylor Wimpey London Ground Floor East Wing, BT Brentwood, 1 London Road, Brentwood, Essex, CM14 4QP

